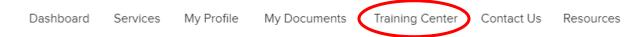
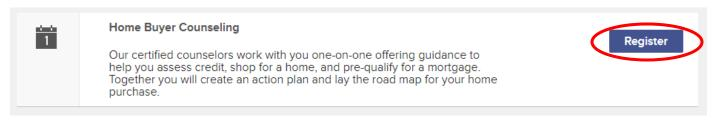


## Instructions for Signing-up for a One-on-One Counseling Appointment

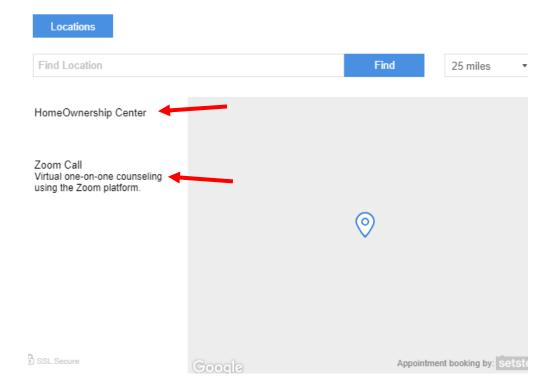
- 1) Sign-in to your online portal account using your username and password.
  - If you don't have an account & custom profile, please refer to the account & custom profile creation directions
  - In-order to sign-up for an appointment you must have an account & a custom profile
  - Prior to your appointment you must:
    - i. Attended a homebuyer workshop in the past 12 months
    - ii. Uploaded the required list of documents
- 2) Once signed in click on the training center tab on the top of the page



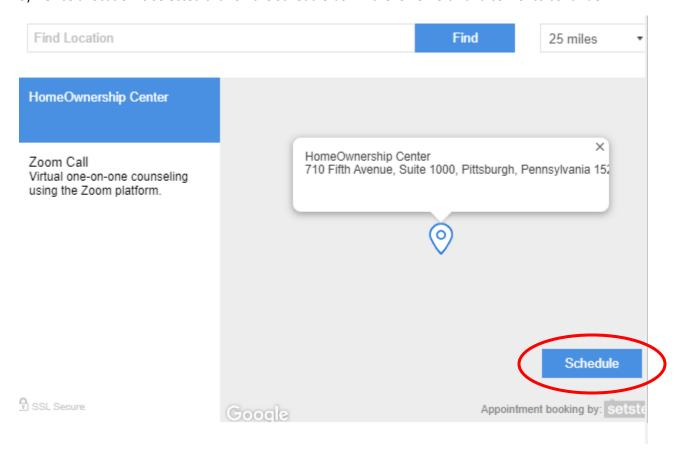
3) Click on the register button located in the Home Buyer Counseling box



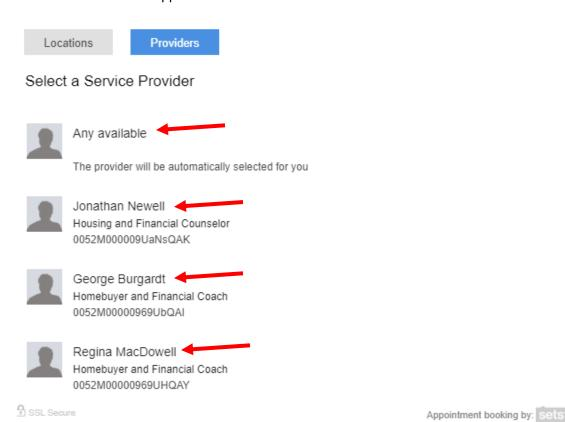
4) A new window will open in this window and in the new window please select the location of your appointment



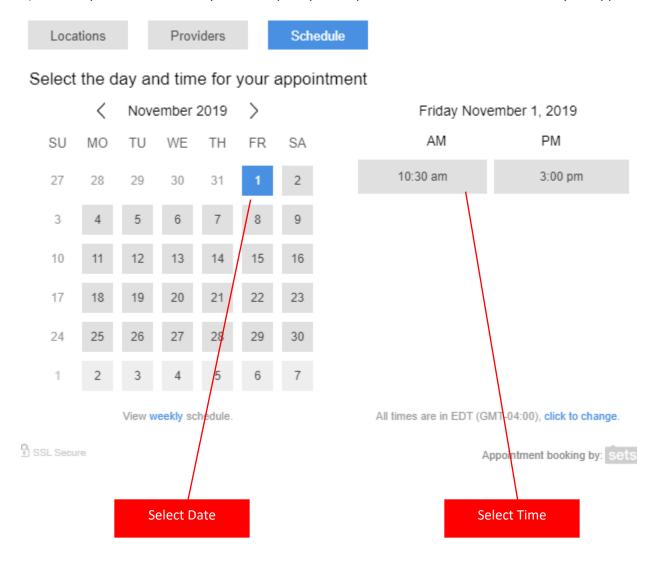
5) Once a location is selected click on the schedule box in the lower left-hand corner to continue



6) Select a provider (a provider is one of your counselors) \*selecting "Any Available" provides the most comprehensive list of available appointments



7) Once a provider is selected you will be prompted to pick a date and time to choose for your appointment



8) You will receive a confirmation email once your appointment is scheduled

If you have any additional questions, please contact us at <a href="mailto:info@neighborworkswpa.org">info@neighborworkswpa.org</a>